





# **CSUN 285-60P**

High efficiency PERC tech for esthetic applications

Module Fire Performance:Type 1 (UL 1703) Fire Resistance Rating:Class C (IEC 61730)

CSUN285-60P CSUN280-60P CSUN275-60P CSUN270-60P

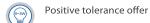
17.55% Module efficiency

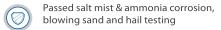
285 W Highest power output

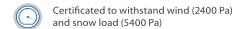
10 years Material & workmanship warranty

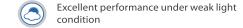
25 years
Linear power output warranty

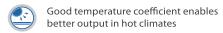












- China Sunergy Co., Ltd. designs, manufactures and delivers high efficiency solar cells and modules to the world from its production centers based in China, Turkey, South Korea and Vietnam.
- Founded in 2004, China Sunergy is well known for its advanced solar cell technology, reliable product quality, and excellent customer service.
- As one of leading PV enterprises, China Sunergy has delivered more than 4.0GW of solar products to residential, commercial, utility and off-grid projects all around the world.

All information and data are subject to change without notice.





 $<sup>^{\</sup>ast}$  Note: All specifications, warranties, certifications about module of "CSUN" series also apply to that of "SST".

# **Electrical Characteristics at Standard Test Conditions (STC)**

Module Type	CSUN 285-60P	CSUN 280-60P	CSUN 275-60P	CSUN 270-60P
Maximum Power - Pmpp (W)	285	280	275	270
Positive Power Tolerance	0~3%	0~3%	0~3%	0~3%
Open Circuit Voltage - Voc (V)	38.6	38.5	38.4	38.3
Short Circuit Current - Isc (A)	9.55	9.41	9.27	9.19
Maximum Power Voltage - Vmpp (V)	31.6	31.5	31.3	31.2
Maximum Power Current - Impp (A)	9.02	8.89	8.79	8.67
Module Efficiency	17.55%	17.24%	16.49%	16.63%

Electrical data relates to standard test conditions (STC): irradiance 1000W /m²; AM 1.5; cell temperature 25°C measuring uncertainty of power is within ±3%. Certified in accordance with IEC61215, IEC61730-1/2 and UI 1703

# **Electrical Characteristics at Normal Operating Cell Temperature (NOCT)**

Module <b>Type</b>	CSUN 285-60P	CSUN 280-60P	CSUN 275-60P	CSUN 270-60P
Maximum Power - Pmpp (W)	211	207	204	200
Maximum Power Voltage - Vmpp (V)	29.7	29.4	29.2	28.9
Maximum Power Current - Impp (A)	7.11	7.05	7.00	6.92
Open Circuit Voltage - Voc (V)	36.1	35.9	35.8	35.6
Short Circuit Current - Isc (A)	7.67	7.56	7.48	7.42

Electrical data relates to normal operating cell temperature (NOCT): irradiance 800W /m²; wind speed 1 m/s; cell temperature 45°C; ambient temperature 20°C measuring uncertainty of power is within ±3%.

# **Temperature Characteristics**

Voltage Temperature Coefficient	-0.292%/K
<b>Current Temperature Coefficient</b>	+0.045%/K
Power Temperature Coefficient	-0.408%/K

### **Maximum Ratings**

Maximum System Voltage (V)	1000
Series Fuse Rating (A)	20
Reverse Current Overload (A)	27

#### **Mechanical Characteristics**

Micerialifical Characte	. insteed
Dimensions	1640 × 990 × 35 mm
Weight	18.3 kg
Frame	Anodized aluminum profile
Front Glass	White toughened safety glass, 3.2 mm
Cell Encapsulation	EVA (Ethylene-Vinyl-Acetate)
Back Sheet	Composite film
Cells	6×10 polycrstalline solar cells (4BB or 5BB 156.75 × 156.75 mm)
Junction Box	Rated current ≥ 13 A, IP ≥ 67, TUV&UL
Cable	Length 900 mm, 1 × 4 mm <sup>2</sup>
Connector	Compatible with MC4

### **Packaging**

Container 20'	360 pcs.
Container 40'	840 pcs.
Container 40'HC	910 pcs.

### **System Design**

Temp. Range	-40°C to +85°C
Hail	Max. diameter of 25mm with impact speed of 23m/s
Max. Capacity	Snow 5400 Pa, wind 2400 Pa
Application Class	A
Safety Class	

#### Dimensions IV-Curves

